

Stainless Steel

 Viton[®] Mechanical Seal and O-Ring with Stainless Steel and Bronze Models

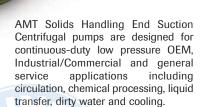
Centrifugal Pump • Buna-N Mechanical Seal and O-Ring with Cast Iron Models

 Discharge Port Rotates in 90° Increments

• Self-Cleaning, Semi-Open Impeller

Maximum Flow 90 GPM

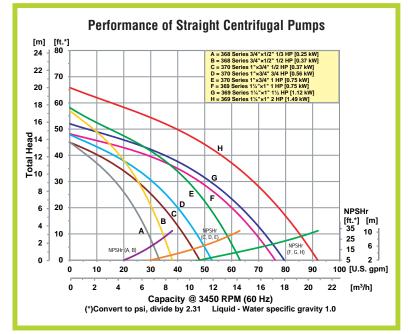
• Maximum Head 65 Ft. (28 PSI)



Bronze

Centrifugal Pump

These durable and compact pumps are available in a variety of construction and seal materials to meet your specification. Pull-from-rear design for easy service without disturbing any piping. Self-cleaning impeller prevents clogging and handles solids of 1/8" diameter. Pumps are close coupled to Totally Enclosed Fan Cooled (TEFC) motors. Pumps are not self-priming and require flooded suction.





400 Spring Street • Royersford, PA 19468 USA

www.amtpump.com • 888-amt-pump (268-7867)

For use with nonflammable liquids compatible with pump component materials. Viton* and Teflon* are registered trademarks of E. I. Dupont.

STE-



Straight Centrifugal Pumps

Pump Dimensional & Specification Data

Model ‡	Curve	НР	PH	ENC	Voltage @ 60 Hz +	Full Load Amps	SUC*	DIS*	A	B**	С	E	L**	W**	H**	‡ Ship Wt. (Lbs.)
368A	Α	1/3	1	TEFC	115/230	7/4	3/4	1/2	5.4 [13.7]	5.1 [13.0]	6.2 [15.9]	1.4 [3.6]	13.0 [33.0]	8.3 [21.3]	8.6 [21.8]	34
368B	В	1/2	1	TEFC	115/230	9/5	3/4	1/2	5.4 [13.7]	5.1 [13.0]	6.2 [15.9]	1.4 [3.6]	13.0 [33.0]	8.3 [21.3]	8.6 [21.8]	35
368C	В 1/	1/2	3	TEFC	230/460	3/2			5.4 [13.7]	N/A	6.4 [16.4]	1.4 [3.6]	12.4 [31.5]	8.3 [21.3]	7.2 [18.3]	31
370B	C 1/2	1/2	1	TEFC	115/230	9/5	1	3/4	5.9 [14.9]	5.1 [13.0]	6.3 [16.1]	1.4 [3.6]	13.0 [33.1]	8.8 [22.5]	8.6 [21.8]	36
370F	6	1/2	3	TEFC	230/460	3/2			5.9 [14.9]	N/A	6.5 [16.5]	1.4 [3.6]	12.4 [31.5]	8.8 [22.5]	7.2 [18.3]	32
370A	D 3/	2/4	1	TEFC	115/230	9/5	9/5 3/2	3/4	5.9 [14.9]	5.1 [13.0]	6.3 [16.1]	1.4 [3.6]	13.5 [34.4]	8.8 [22.5]	8.6 [21.8]	41
370C		3/4	3	TEFC	230/460	3/2			5.9 [14.9]	N/A	6.5 [16.5]	1.4 [3.6]	13.1 [33.2]	8.8 [22.5]	7.2 [18.3]	33
370E	E 1	4	1	TEFC	115/230	12/6	1	3/4	5.9 [14.9]	5.1 [13.0]	6.3 [16.1]	1.4 [3.6]	13.9 [35.5]	8.8 [22.5]	8.6 [21.8]	42
370D		1	3	TEFC	230/460	4/2			5.9 [14.9]	N/A	6.5 [16.5]	1.4 [3.6]	12.4 [31.5]	8.8 [22.5]	7.2 [18.3]	37
369C	F 1	4	1	TEFC	115/230	12/6	12/6 4/2	1	6.0 [15.2]	5.1 [13.0]	6.3 [16.1]	1.2 [3.3]	13.9 [35.5]	8.8 [22.5]	8.6 [21.8]	38
369F		'	3	TEFC	230/460	4/2			6.0 [15.2]	N/A	6.5 [16.5]	1.2 [3.3]	12.4 [31.5]	8.8 [22.5]	7.2 [18.3]	43
369A	G 1	41/	1	TEFC	115/230	18/9	11/4	1	6.0 [15.2]	5.1 [13.0]	6.3 [16.1]	1.2 [3.3]	14.2 [36.3]	8.8 [22.5]	8.6 [21.8]	52
369B		1½	3	TEFC	230/460	5/3			6.0 [15.2]	N/A	6.5 [16.5]	1.2 [3.3]	14.1 [35.8]	8.8 [22.5]	7.2 [18.3]	41
369D		0	1	TEFC	115/230	22/11	1¼	1	6.0 [15.2]	5.0 [12.7]	6.3 [16.1]	1.2 [3.3]	15.1 [38.5]	8.8 [22.5]	8.5 [21.6]	54
369E	Н	2	3	TEFC	230/460	6/3			6.0 [15.2]	N/A	6.5 [16.5]	1.2 [3.3]	14.6 [37.1]	8.8 [22.5]	8.5 [21.6]	46

(*) Standard NPT (Female) pipe thread.

(**) This dimension may vary due to motor manufacturer's specifications.

(+) 3-Phase motors can also operate on 50 Hz. (This will change full load amps, service factor and RPM)

NOTE: Dimensions are in inches (centimeters) and have a tolerance of $\pm 1/4$ ".

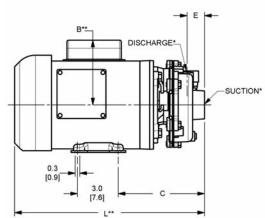
NOTE: Electric supply for ALL motors must be within ±10% of nameplate voltage rating (e.g. 230V ±10%= 207 to 253).

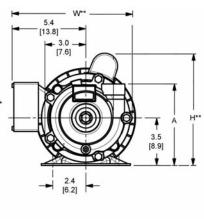
‡ When Ordering, Add the Correct (-9X) Suffix to Model Number Indicating Material Selection (Ex. 368A-95)

XCI (-95) Cast Iron Construction with Stainless Steel Impeller and Buna-N Seals

XB (-97) Cast Bronze Construction with Viton® Seals

XSS (-98) Cast Stainless Steel Construction with Viton® Seals





Maximum Solids Handling Capacity: 1/8" Diameter

Standard Features

- · Stainless Steel, Bronze and Cast Iron Construction
- Buna-N or Viton® Mechanical Seal and O-ring, Depending on Model
- Optional Silicon Carbide Mechanical Seals Available
- · Stainless Steel Motor Shaft and Hardware
- NEMA 56J TEFC Single or Three Phase Motors
- NEMA Base Mounted Motor
- Self-cleaning Impeller

- Discharge Rotates in 90° Increments
- Maximum Working Pressure 75 PSI
- Maximum Temperature
 - ◆ Viton® 200° F
 - ◆ Buna-N 180° F
- · Front Drain Plug
- QSP Quick Ship Pump for Many Models

Hazardous Duty/Xplosion Proof motors available from stock ranging from 1 to 10 HP; CALL FOR QUOTATION & LEAD TIME!



Manufacturer of AMT & IPT Pumps

400 Spring Street • Royersford, PA 19468 USA

www.amtpump.com • 888-amt-pump (268-7867)

The Gorman-Rupp Company reserves the right to discontinue any model or change specifications at any time without incurring any obligation. ©2012 American Machine and Tool Company. All rights reserved.



UPP* 12

STE-8

Springer Pumps, LLC

Website: www.springerpumps.com Int'l: +001 267 404 2910